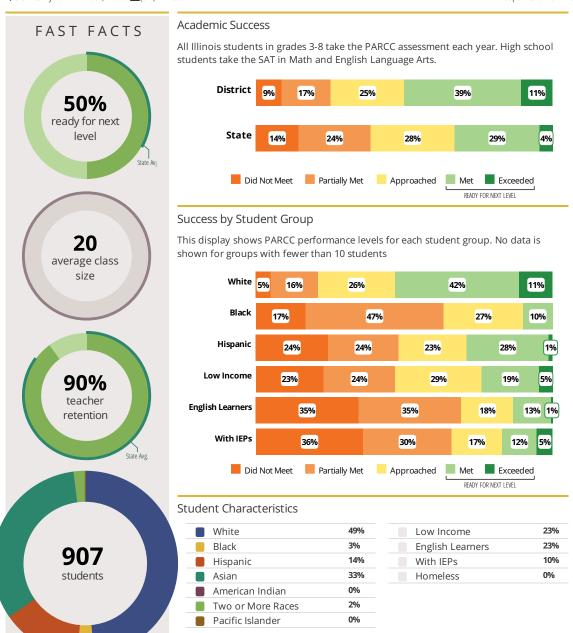


# West Northfield SD 31

**Q** 3131 Techny Rd Northbrook, IL 60062 (847) 272-6880

#### Grades: K - 8

Superintendent: Dr.Alexandra Nicholson



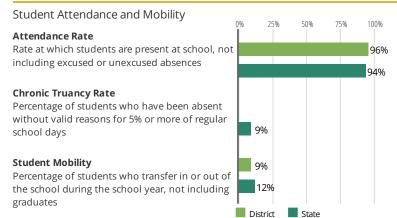
#### District Finance

**Instructional Spending per Pupil** includes only the activities directly dealing with the teaching of students or the interaction between teachers and students.

	10.00
District \$7,942 \$8,762 <b>\$9,127</b>	\$8.50k
State \$6,974 \$7,094 <b>\$7,419</b>	\$7.50k \$6.50k

**Operational Spending per Pupil** includes all costs for overall operations in this district, including Instructional Spending, but excluding summer school, adult education, capital expenditures, and long-term debt payments.

	2012	2013	2014	\$16.0k -	
District	\$13,493	\$14,667	\$15,159	*14.5k -	
State	\$11,842	\$12,045	\$12,521	= \$13.0k - = \$11.5k -	•—
				⊅11.5K -	



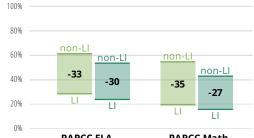
## West Northfield SD 31

#### Schools in District

	% Ready for		% F	Ready for
School Name	Grades Next Level	School Name	Grades Ne	xt Level
Field School	6 - 8 54.5%	Henry Winkelman Elem School	P - 5 459	%

#### Achievement Gap

Achievement gaps display the differences in academic performance between student groups. The display below shows the gap in readiness for the next level between low income (LI) students and non-low income (non-LI) students on the PARCC assessment for both English Language Arts (ELA) and Math.



	PARCC ELA		PARCC Math		
	District	State	District	State	
Non-Low Income	61%	53%	55%	43%	
Low Income	28%	24%	19%	16%	
Gap	-33	-30	-35	-27	

### **Educator Measures**

This district has had an average of **2 principal(s)** at the same school over the past 6 years. District wide in the last three years, an average of **90% of teachers** return to the same school each year.

## FOR MORE INFORMATION

Visit <u>IllinoisReportCard.com</u> to see additional details about each item of information for this school. There you will find charts spanning multiple years, detailed explanations, resources, more of the school's programs and activities, and powerful tools that let you dig deeper into data.

Most of this data has been collected by ISBE from school districts through data systems. Some information, such as the School Highlights, is entered directly by principals and can be updated throughout the year.